

# EQUITY NEWS 27/01/2022

26/01/2022	H	OSE	VI	N30	HNX	
	Value	Change %	Value	Change %	Value	Change %
Closing rate	1,481.58	0.14%	1,525.31	0.60%	411.82	0.39%
Total volume (mil. shares)	813.18	8.22%	252.32	22.25%	60.53	-21.87%
Matched volume (mil. shares)	767.58	8.71%	236.86	23.66%	52.68	-24.91%
20-session average (mil. shares	878.72	-12.65%	208.06	13.85%	110.75	-52.43%
Total value (bil dong)	23,502.44	5.81%	10,974.68	17.48%	1,726.97	-20.93%
Matched value (bil dong)	21,928.96	7.17%	10,128.75	20.97%	1,586.30	-16.17%
20-session average (bil dong)	26,099.42	-15.98%	8,914.68	13.62%	3,099.31	-48.82%
		Weight %		Weight %		Weight %
Number of gainers	225	45%	19	63%	89	32%
Number of droppers	239	48%	11	37%	137	50%
Stand still codes	37	7%	0	0%	49	18%
Volume (tr. cp) VN-Ind	lov		olume	HNX-Inde	<b>v</b>	Index
(tr. cp) <b>VN-IIIC</b>	l <del>o</del> T-		r. cp) <sup>450</sup> ]	TINX-IIIGE	^	ر <sup>550</sup>
1,200 -	▗▄▄▄▄ ▗ ▗	- - 1,400	300 -	**************************************	▗▄ <sup>▄</sup> ╃╇╇	- 450
600 -		1,200	150			- 350
18/11 10/12	04/01 26	/01	18/11	10/12	04/01	26/01

#### REMARKABLE POINTS ON THE MARKET

The market saw another gain but the gain wasn't as consistent and the market shook during the session because of the cash flow splitting. Banking was still the main support for the index, along with petro, insurance that also gained impressively. On the contrary, some pillar codes were sold and dropped again like MSN, VCB, and BID. Besides, the market also saw pressure as speculation codes were still dumped and even dropped to the limit in real estate or construction.

#### **TECHNICAL POINT OF VIEW**

In technical term, VN-Index saw another gain. The volume stayed below 10 and 20-session average, showing cautious cash flow. Not just that, the index formed small body candle with pressure from MA20, showing that short-term correction was not yet shaken off, the gain is only technical. However, it was positive that the index stayed above MA5, and MACD and RSI increased, showing better sign for recovering. Therefore, if the index can surpass 1,487-1,490 points (MA20), it might return to recovering trend. For HNX, HNX-Index saw similar situation. It also gained with small body candle and stayed below MA20, showing that there is still pressure from short-term dropping trend, and the gain might only be technical, with close resistant level around 418 points (MA100). In general, the market was more positive after the gain on January 26<sup>th</sup> but it wasn't enough to confirm the change on short-term trend. Therefore, investors should keep a balance weight, with priority on good fundamental codes with positive 2022 prospect and can attract strong cash flow.

Recommending code: VHC (Buy)

Observing code: TCI, FRT, HDB

(Details in page 2)

# **RECOMMENDING CODES AS PER TECHNICAL SIGNS**

# Codes of the day

No	Ticker	Recom- mend	Recommen -ded date	Current Price	Operation Price	Current profit/loss	Target Price	Expected profit	Cut loss price	Expected Loss	Note
1	VHC	Buy	27/01/22	64.4	64.4	0.0%	74	14.9%	62	-3.7%	Might gain

No	Ticker	Recom- mend	Recommen- ded date	Current Price	Resis- tance	Technical sign
1	TCI	Observe to buy	27/01/22	16.3	19-20	Drop to MA200 positively with smaller candle and vol. + RSI might differentiate -> might recover again
2	FRT	Observe to buy	27/01/22	80.6	94-98	Drop to MA50 positively with smaller candle and vol. + MACD Histogram increases recently -> might recover again
3	HDB	Observe to buy	27/01/22	30.7	38	Gaining candle cutting MA lines + higher vol. after a while of low vol. around support levels -> might soon break important resistance around 31.5 and return to gaining trend

# List of recommended codes

No	Ticker	Recom- mend	Recommen -ded date	Current Price	Operation Price	Current profit/ loss	Target Price	Expected profit	Cut loss price	Expected Loss	Note
1	VRE	Buy	21/01/22	33.9	33.6	0.9%	38	13.1%	31.5	-6.3%	
2	PNJ	Buy	24/01/22	101	95.5	5.8%	110	15.2%	90	-5.8%	
3	GAS	Buy	26/01/22	112.2	109.5	2.5%	125	14%	104	-5%	

#### **Domestic news**

# VASEP: Shrimp export is 3.9 billion USD in 2021 and will grow strongly this year

According to Vietnam Association of Sea product export and processing (VASEP), in 2021, shrimp export was tough because of the 4<sup>th</sup> Covid-19 wave and discontinuous in global supply chain, which raised expenses, especially sea transport expense. However, export value still reached 3.9 billion USD, 4% higher than 2020.

A positive point in 2021 is the good growth in America during the whole year. In 2021, export to America is over 1 billion USD, 20% higher than 2020. Along with America, EU was also positive in 2021. Export to EU is over 613 million USD, 19% higher than 2020.

# Export saw a dramatic upstream move, as many aqua product companies saw strong profit growth in Q4

According to Vietnam Association of Sea product export and processing (VASEP), Covid-19 saw severe impact on production and export, especially in Q3. However, Vietnam aqua product export saw a dramatic upstream move in the last few months so the year result reached 8.9 billion USD, 6% higher than 2020.

In detail, after 3 months of negative growth in Q3 because of outbreak, Vietnam aqua product export recovered from October, with a growth of 23% and 29% in the last 2 months. In Q4, export value is 2.8 billion USD, up by 21% YoY.

In which, Tra fish export saw a strong growth of 80% in December, bringing the year's to 1.6 billion USD, 10% higher than 2020. For market, America accounted the highest weight at 23% with over 2 billion USD, up by 26%.

In 2022, SSI Research thinks that the demand will increase strongly because of the economic reopening. However, the pressure from raw material expense might last along with high transport expense.

Sao Ta, Vinh Hoan, Aquatex Ben Tre reported strong growth in Q4 profit while Nam Viet and Minh Phu saw a drop.

#### State own enterprises set high growth targets

In 2021, total revenue in 19 groups and corporations is about 821,295 billion, 108% of that in 2020. Total EBT is about 34,179 billion, 70% higher than target. Total state budget submission is about 62,443 billion. 13/19 groups and corporations completed and surpassed revenue targets.

State Capital Management Board stated that in 2022, 19 groups and corporations under the Board management set higher growth target than the country average and higher than 2021.

Source: NDH

#### **Listing Company News**

#### Sao Ta profit in Q4 increased by 65% to 105 billion

Sao Ta Food (Fimex, HoSE: FMC) released Q4 combined finance statements with revenue if 1,444 billion, up by 19%; parent company EAT increased by 65% to 105 billion, EPS is 1,867 dong, up by 69%.

Revenue growth is 19.4% but cost is only 17.8% so gross profit increased by 30% to 202 billion. Gross margin increased from 13% to 14%. Selling expense was similar and management expense increased by 76% to 27 billion.

The company stated that the strong growth in Q4 results came from harvesting self-farming shrimp so cost is lower which improved profit.

For the year, revenue is 5,199 billion, up by 18%; parent company EAT is 267 billion, up by 18%, creating a record in its history. EPS is 5,025 dong, up by 20%.

In 2022, Sao Ta will have 2 new factories in operation and expand farming area by 52ha.

#### Phu My Fertilizer gross margin in Q4 is 53%

Phu My Fertilizer (HoSE: DPM) released Q4 combined finance statements with revenue up by 2.5 times to 4,193 billion. Cost only increased by 49% so gross profit increased by 7.4 times to 2,213 billion. Gross margin increased from 18% to 53%.

Meanwhile, selling expense increased by 30%, management expense by 10%. Therefore, parent company EAT reached 1,592 billion, 18 times higher than same period. This is a record figure in Phu My Fertilizer, nearly a total of 2018-2019 combined (1,726 billion).

For the year, revenue up by 63% to 11,602 billion, parent company EAT is 3,030 billion, 4.4 times of same period.

# Tu Liem House Q4 profit dropped by 37%, there is 225 billion dong of short-term prepaid by buyers

Tu Lien Urban Development (HoSE: NTL) Q4 revenue is 260 billion, down by 23%; gross profit dropped by 35% to 142 billion.

At the same time, finance revenue dropped from 12 to 3 billion, other loss is 6 billion (same period loss was 426 million). Therefore, the company profit is 100 billion in Q4, down by 37% YoY.

For the year, revenue dropped by 12% to 577 billion, EAT by 19% to 239 billion. Comparing to year targets, the company completed 72.5% revenue and 86% EBT targets.

Short-term prepaid by buyers is 225 billion, much higher than 58 billion at the beginning of the year. The company has paid 123 billion dong of short-term loan and there is no long-term loan.

Source: NDH

#### **MARKET STATISTICS**

# Statistics on matching trade

#### **TOP 5 IMPACTING GAINERS**

HOSE							
Ticker	Closing	Change	Impact				
	(VND)	%	%				
GAS	112,200	2.47%	0.09%				

Ticker	Closing	Change	Impact
TICKEI	(VND)	%	%
GAS	112,200	2.47%	0.09%
VPB	35,900	2.87%	0.08%
PLX	57,000	4.78%	0.06%
CTG	37,650	1.76%	0.05%
MBB	33,300	2.15%	0.05%

#### HNX Closing Change Impact Ticker (VND) % CEO 68,500 9.25% 0.33% THD 172,000 1.59% 0.21% **KSF** 103,500 1.97% 0.13% SCG 97,000 6.01% 0.10% BAB 23,000 2.68% 0.10%

#### **TOP 5 IMPACTING DROPPERS**

Ticker MSN VCB

BID

PDR

VCG

HOSE						
<del>-</del>	Closing	Change	Impact			
	(VND)	%	%			
	147,000	-3.92%	-0.12%			
	94,500	-1.36%	-0.11%			

-1.84%

-3.56%

-6.91%

-0.08%

-0.03%

-0.02%

	Ticker	Closing	Change	Impact
'	TICKEI	(VND)	%	%
	NVB	30,000	-5.96%	-0.23%
	IDJ	24,600	-7.17%	-0.06%
	CSC	100,500	-9.46%	-0.05%
	PLC	45,300	-5.23%	-0.04%
	VGS	32,000	-8.83%	-0.03%

HNX

#### **TOP 5 IN MATCHING VOLUME**

48,100

86,800

43,100

-	10SF	
г	1036	:

Ticker	Closing	Change	Volume
Tickei	(VND)	%	(share)
STB	35,550	2.45%	48,906,400
FLC	10,750	-4.02%	44,367,900
ROS	7,300	-6.89%	40,488,700
LPB	24,600	6.96%	34,453,500
HAG	12,650	6.75%	31,958,300

	HNX							
Ticker	Closing	Change	Volume					
ricker	(VND)	%	(share)					
KLF	5,500	1.85%	6,237,304					
CEO	68,500	9.25%	5,969,069					
PVS	28,400	-0.70%	5,899,082					
HUT	21,200	2.42%	2,586,052					
SHS	38,000	-1.04%	2,543,583					

#### **TOP 5 IN MATCHING VALUE**

### **HOSE**

Ticker	Closing	Change	Value
Tickei	(VND)	%	(bil. VND)
STB	35,550	2.45%	1,750.4
MBB	33,300	2.15%	924.8
LPB	24,600	6.96%	841.6
CTG	37,650	1.76%	829.6
TCB	52,400	0.96%	791.6

HNX								
Ticker	Closing	Change	Value					
	(VND)	%	(bil. VND)					
CEO	68,500	9.25%	405.3					
PVS	28,400	-0.70%	169.9					
SHS	38,000	-1.04%	98.0					
IDC	61,100	-0.49%	73.8					
THD	172,000	1.59%	69.6					

### Statistics on agreement trades

#### **TOP 5 IN AGREEMENT TRADES**


11001	поэ	
-------	-----	--

Ticker	Agreement vol.	Agreement value
	(share)	(bil. VND)
KHG	12,752,702	223.17
MSN	800,000	130.40
TPB	3,200,000	128.00
NVL	1,540,000	119.16
HPG	2,354,200	98.74

	HNX	
Ticker	Agreement vol.	Agreement value
	(share)	(bil. VND)
TTL	4,661,963	69.93
HUT	2,665,000	50.64
EVS	368,700	14.83
ECI	85,000	3.71
BNA	14,900	0.60

# Statistics on foreign investors' trade

Exchange	Buying vol. (mil. share)	Buying value (bil. VND)	Selling vol. (mil. share)	Selling value (bil. VND)	Net selling/ buying value (mil. share)	Net selling/ buying value (bil. VND)
HOSE	59.92	2,379.06	46.83	2,060.53	13.08	318.52
HNX	0.57	15.87	0.09	2.43	0.48	13.43
Total	60.48	2,394.93	46.92	2,062.96	13.56	331.95



#### **TOP 5 BOUGHT-IN**

	Н	IOSE				HNX	
Tielcor	Closing	Closing Buying vol.		Ticker	Closing	Buying vol.	Buying value
Ticker	(VND)	(share)	(bil. VND)	I. VND) (VND) (share)	(bil. VND)		
CTG	37,650	5,940,900	224.14	PVS	28,400	203,000	5.84
KBC	54,600	2,967,400	164.41	PVI	47,100	109,200	5.10
VHM	81,200	1,854,400	149.47	APS	26,400	35,600	0.98
LPB	24,600	5,519,600	134.95	LAS	14,200	56,500	0.83
VCB	94,500	1,292,100	122.44	PPS	12,500	50,600	0.64

#### **TOP 5 SOLD-OUT**

	Н	IOSE				HNX	
Ticker	Closing	Closing Selling vol. Selling value		Tieker	Closing	Selling vol.	Selling value
Tickei	(VND)	(share)	(bil. VND) Ticker (VND) (sh	(share)	(bil. VND)		
MSN	147,000	1,409,100	221.76	CEO	68,500	10,500	0.72
VCB	94,500	1,689,600	159.89	PVS	28,400	12,800	0.37
HPG	43,450	2,566,700	112.44	INN	42,700	6,000	0.26
PNJ	101,000	1,121,600	109.60	SHS	38,000	5,600	0.22
PLX	57,000	1,556,300	86.16	CDN	26,000	7,500	0.20

#### **TOP 5 NET BUYING**

	н	OSE				HNX	
Ticker	Closing	Net vol.	Net value	Ticker	Closing	Net vol.	Net value
Tickei	(VND)	(share)	(bil VND)	Tickei	(VND)	(share)	(bil VND)
CTG	37,650	5,599,000	211.27	PVS	28,400	190,200	5.47
KBC	54,600	2,440,700	135.36	PVI	47,100	109,200	5.10
LPB	24,600	4,853,600	118.87	APS	26,400	34,900	0.96
VHM	81,200	1,184,600	95.40	LAS	14,200	55,700	0.81
DXG	34,150	2,030,900	67.36	PPS	12,500	50,600	0.64

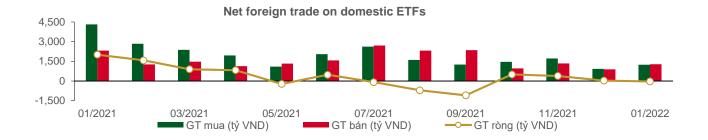
#### **TOP 5 NET SELLING**

	F	IOSE				HNX	
Ticker	Closing	Net vol.	Net value	Ticker	Closing	Net vol.	Net value
	(VND)	(share)	(bil VND)	Tickei	(VND)	(share)	(bil VND)
MSN	147,000	(814,400)	(132.47)	CEO	68,500	(4,200)	(0.30)
PLX	57,000	(1,189,700)	(65.70)	INN	42,700	(6,000)	(0.26)
NVL	79,400	(774,100)	(58.63)	CDN	26,000	(7,500)	(0.20)
PNJ	101,000	(435,700)	(42.18)	SHS	38,000	(4,100)	(0.16)
E1VFVN30	25,500	(1,640,200)	(41.88)	KLF	5,500	(20,700)	(0.12)

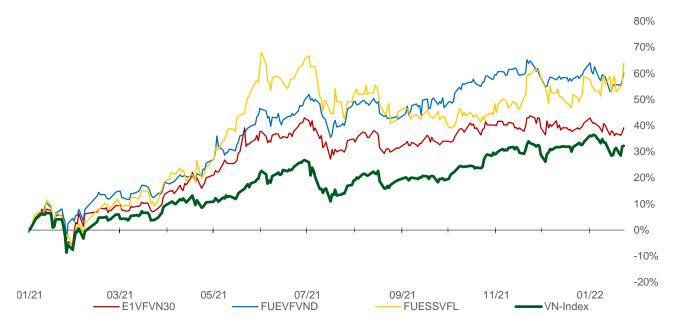
### Statistics on domestic ETF share trade

		PRICE		
Ticker	Closing	Change	Volume	Value
TICKEI	VND	(%)	(share)	(bil VND)
E1VFVN30	25,500	1.3%	2,804,600	71.67
FUEMAV30	17,950	1.0%	112,900	2.01
FUESSV30	18,950	0.0%	7,500	0.14
FUESSV50	22,200	0.9%	4,700	0.10
FUESSVFL	23,200	5.0%	1,019,700	23.43
FUEVFVND	27,900	1.8%	1,226,900	33.99
FUEVN100	19,780	1.3%	45,600	0.90
FUEIP100	11,000	1.7%	30,900	0.34
FUEKIV30	9,930	1.3%	82,400	0.82
Total			5,335,200	133.39

FOREIGN TRADE									
Ticker	Buying	Selling	Net value						
rickei	(bil VND)	(bil VND)	(bil VND)						
E1VFVN30	26.94	68.82	(41.88)						
FUEMAV30	1.92	1.85	0.07						
FUESSV30	0.02	0.06	(0.05)						
FUESSV50	0.00	0.00	0.00						
FUESSVFL	23.29	21.28	2.01						
FUEVFVND	16.53	21.88	(5.35)						
FUEVN100	0.63	0.82	(0.19)						
FUEIP100	0.00	0.00	0.00						
FUEKIV30	0.44	0.31	0.13						
Total	69.77	115.02	(45.25)						



#### Price range in some domestic ETFs



# Statistics on guaranteed warrant trade

	J	ii ai itoo								
Warrant code(*)	Closing rate (VND)	Change (%)	Matched volume	Day to maturity	Price (VND)	Theoretical buying rate (VND) (**)	Difference from closing rate (VND)	Operating price (VND)	Converting rate n:1	Matured date
CACB2102	2,740	10.0%	30,190	156	35,450	1,197	(1,543)	35,000	2.0	01/07/2022
CACB2103	3,300	14.6%	2,400	118	35,450	982	(2,318)	37,000	1.0	24/05/2022
CACB2201	1,690	5.0%	32,240	237	35,450	816	(874)	35,500	4.0	20/09/2022
CFPT2108	1,810	1.1%	1,080	161	86,000	46	(1,764)	106,830	6.0	06/07/2022
CFPT2109	1,150	-16.1%	11,790	72	86,000	8	(1,142)	96,000	8.0	08/04/2022
CFPT2110	160	0.0%	58,000	34	86,000	0	(160)	105,000	5.0	01/03/2022
CFPT2111	880	-4.4%	1,160	118	86,000	10	(870)	106,000	5.0	24/05/2022
CFPT2201	1,200	3.5%	9,570	237	86,000	176	(1,024)	106,000	8.0	20/09/2022
CHDB2103	800	1.3%	21,970	91	30,700	297	(503)	28,890	8.0	27/04/2022
CHDB2201	1,510	6.3%	10,100	238	30,700	629	(881)	31,000	5.0	21/09/2022
CHPG2113	480	-11.1%	52,090	40	43,450	0	(480)	51,500	4.0	07/03/2022
CHPG2114	340	0.0%	16,910	91	43,450	0	(340)	56,790	10.0	27/04/2022
CHPG2116	1,000	7.5%	6,200	161	43,450	11	(989)	61,410	4.0	06/07/2022
CHPG2117	590	3.5%	33,630	156	43,450	10	(580)	60,000	5.0	01/07/2022
CHPG2118	400	-2.4%	17,580	98	43,450	0	(400)	62,000	5.0	04/05/2022
CHPG2119	1,430	0.7%	4,600	118	43,450	52	(1,378)	53,000	2.0	24/05/2022
CHPG2201	880	2.3%	54,650	268	43,450	254	(626)	49,670	10.0	21/10/2022
CHPG2202	690	4.6%	59,160	238	43,450	117	(573)	53,890	10.0	21/09/2022
CHPG2203	1,540	3.4%	25,420	237	43,450	399	(1,141)	51,500	4.0	20/09/2022
CKDH2106	1,820	-15.4%	3,460	15	50,400	1,451	(369)	49,000	1.0	10/02/2022
CKDH2107	1,400	10.2%	19,360	91	50,400	856	(544)	43,890	8.0	27/04/2022
CKDH2201	980	0.0%	340	252	50,400	227	(753)	61,620	8.0	05/10/2022
CMBB2105	210	5.0%	14,600	15	33,300	0	(210)	36,000	1.0	10/02/2022
CMBB2107	2,690	9.8%	81,080	72	33,300	1,743	(947)	30,000	2.0	08/04/2022
CMBB2108	1,880	17.5%	170,830	34	33,300	1,681	(199)	30,000	2.0	01/03/2022
CMBB2109	990	5.3%	29,720	98	33,300	327	(663)	32,790	5.0	04/05/2022
CMBB2201	4,110	6.2%	20,630	237	33,300	2,730	(1,380)	29,500	2.0	20/09/2022
CMSN2104	4,000	1.3%	14,370	98	147,000	2,990	(1,010)	117,850	10.0	04/05/2022
CMSN2107	2,020	-1.5%	320	47	147,000	363	(1,657)	149,810	5.0	14/03/2022
CMSN2108	750	-1.3%	6,300	91	147,000	81	(669)	159,790	20.0	27/04/2022
CMSN2109	390	-7.1%	15,970	15	147,000	11	(379)	149,810	12.0	10/02/2022
CMSN2110	1,550	-16.7%	85,140	72	147,000	777	(773)	141,820	10.0	08/04/2022
CMSN2111	1,610	-23.3%	40	118	147,000	427	(1,183)	159,800	7.0	24/05/2022
CMSN2201	1,270	-1.6%	11,350	238	147,000	364	(906)	170,000	20.0	21/09/2022
CMWG2104	6,350	-1.6%	5,750	55	131,900	6,439	89	89,700	6.6	22/03/2022
CMWG2104	2,690	-0.4%	110	47	131,900	1,317	(1,373)	126,000	5.0	14/03/2022
CMWG2109	5,500	3.2%	820	15	131,900	5,773	273	112,950	3.3	10/02/2022
CMWG2111	1,150	27.8%	33,020	72	131,900	473	(677)	130,000	10.0	08/04/2022
CMWG2111	870	-3.3%	14,810	34	131,900	9	(861)	140,000	5.0	01/03/2022
CMWG2112	860	-18.1%	140	118	131,900	91	(769)	154,000	6.0	24/05/2022
CMWG2113	1,480	3.5%	650	84	131,900	443	(1,037)	130,000	12.0	20/04/2022
CMWG2114		3.8%					, , ,	134,500		
CNVL2104	2,190		6,330	237	131,900	1,088 81	(1,102)	•	10.0	20/09/2022 27/04/2022
	530	-5.4%	28,140	91	79,400		(449)	83,160	15.3	
CNVL2201	730	-4.0%	1,410	252	79,400	135	(595)	93,980	20.0	05/10/2022
CPDR2103	1,090	-4.4%	15,760	91	86,800	137	(953)	88,890	16.0	27/04/2022
CPDR2201	2,510	-6.3%	39,920	252	86,800	330	(2,180)	113,330	5.0	05/10/2022
CPNJ2106	1,290	13.2%	5,940	47	101,000	848	(442)	97,390	5.0	14/03/2022
CPNJ2107	60	-50.0%	6,730	15	101,000	0	(60)	109,320	5.0	10/02/2022
CPNJ2108	360	2.9%	11,290	15	101,000	337	(23)	96,400	13.9	10/02/2022
CPNJ2109	490	6.5%	28,420	98	101,000	47	(443)	108,210	24.8	04/05/2022
CPNJ2110	980	4.3%	1,000	118	101,000	190	(790)	112,300	5.0	24/05/2022
CPNJ2201	2,510	12.6%	1,160	237	101,000	1,484	(1,026)	95,500	8.0	20/09/2022
CSTB2109	3,600	13.2%	140,890	40	35,550	3,310	(290)	29,000	2.0	07/03/2022
CSTB2110	1,000	9.9%	257,910	91	35,550	724	(276)	30,000	8.0	27/04/2022

CSTB2111	Warrant code(*)	Closing rate (VND)	Change (%)	Matched volume	Day to maturity	Price (VND)	Theoretical buying rate (VND) (**)	Difference from closing rate (VND)	Operating price (VND)	Converting rate n:1	Matured date
CSTB2202	CSTB2111	1,660	19.4%	72,160	15	35,550	1,859	199	30,000	3.0	10/02/2022
CSTEB2202 4,960 7.8% 68,490 237 35,550 3.876 (1,084) 29,500 2.0 20/09/2022 CTCB2108 1,420 5.2% 1,000 47 52,400 13 (1,407) 58,000 1.0 14/03/2022 CTCB2108 1,370 4.6% 46,870 40 52,400 13 (1,407) 58,000 1.0 14/03/2022 CTCB2109 1,370 4.6% 46,870 40 52,400 654 (716) 50,000 4.0 07/03/2022 CTCB2110 100 -16.7% 42,960 15 52,400 76 (1,344) 56,350 4.0 06/04/2022 CTCB2111 1,420 11.8% 9,020 70 52,400 76 (1,344) 56,350 4.0 06/04/2022 CTCB2111 1,420 11.8% 9,020 70 52,400 76 (1,344) 56,350 4.0 06/04/2022 CTCB2111 1,300 7.4% 112,290 156 52,400 462 (3838) 55,000 5.0 10/07/2022 CTCB2112 1,300 7.4% 112,290 156 52,400 462 (3838) 55,000 6.0 0009/2022 CTCB2110 3,000 -3.2% 1,570 70 39,200 1,628 (1,372) 33,330 3.7 06/04/2022 CTPB2201 1,600 -5.9% 8,670 237 39,200 799 (801) 42,000 4.0 20/09/2022 CVHNZ1109 50 -16.7% 14,120 15 81,200 (0) (50) 88,650 3.8 10/02/2022 CVHNZ110 760 1,3% 31,520 40 81,200 19 (741) 84,990 7.6 07/03/2022 CVHNZ111 470 -2.1% 2250 41 81,200 19 (741) 84,990 7.6 07/03/2022 CVHNZ112 80 -11.1% 21,250 41 81,200 24 (446) 88,80 20.0 27/04/2022 CVHNZ113 1,620 5.9% 14,180 156 81,200 37 (1,283) 90,000 10.0 10/02/2022 CVHNZ113 60 1.5% 20,550 98 81,200 29 (631) 90,000 10.0 10/02/2022 CVHNZ114 660 1.5% 20,550 98 81,200 29 (631) 90,000 10.0 10/02/2022 CVHNZ115 900 3,5% 57,880 203 81,200 29 (631) 90,000 10.0 04/05/2022 CVHNZ115 900 3,5% 57,880 203 81,200 29 (631) 90,000 10.0 04/05/2022 CVHNZ115 900 3,5% 57,880 203 81,200 29 (631) 90,000 10.0 04/05/2022 CVHNZ115 900 3,5% 57,880 203 81,200 29 (631) 90,000 10.0 06/04/2022 CVHZ101 1,200 1,70% 12,370 70 96,400 478 (1,322) 93,000 10.0 06/04/2022 CVHZ101 1,200 1,70% 12,370 70 96,400 478 (1,322) 93,000 10.0 06/04/2022 CVIC2106 700 5,4% 1,700 91 96,400 478 (1,322) 93,000 10.0 06/04/2022 CVIC2101 1,800 0,0% 5,900 72 96,400 478 (1,322) 93,000 10.0 06/04/2022 CVIC2101 1,800 0,0% 5,900 72 96,400 478 (1,322) 93,000 10.0 06/04/2022 CVIC2101 1,800 0,0% 5,900 72 96,400 478 (1,322) 93,000 10.0 06/04/2022 CVIC2101 1,800 0,0% 15,510 238 96,400 300 (770) 103,990 110.0 06/04/2022 CVIC2101 1,800 0,0% 15,51	CSTB2112	6,800	6.6%	2,870	118	35,550	5,138	(1,662)	31,000	1.0	24/05/2022
CTCB2108 1,420 5,2% 1,000 47 52,400 1,552 (998) 45,000 5,0 04065/2022 CTCB2109 1,370 4,6% 46,870 40 52,400 13 (1,407) 58,000 1,0 1403/2022 CTCB2109 1,370 4,6% 46,870 40 52,400 11 (99) 54,000 4.0 07/03/2022 CTCB2110 100 16,7% 42,960 15 52,400 1 (99) 54,000 7,0 10/02/2022 CTCB2111 1,420 118,% 9,020 70 52,400 76 (1,344) 56,350 4.0 08/04/2022 CTCB2111 1,420 118,% 9,020 70 52,400 76 (1,344) 56,350 4.0 08/04/2022 CTCB2111 1,300 7,4% 112,290 156 52,400 462 (838) 55,000 5.0 01/07/2022 CTCB2211 2,300 7,4% 112,290 156 52,400 462 (838) 55,000 5.0 01/07/2022 CTCB2201 2,280 5,6% 34,510 237 52,400 1,018 (1,282) 55,000 4.0 20/09/2022 CTPB2201 1,600 5.9% 8,670 237 39,200 1,018 (1,282) 55,000 4.0 20/09/2022 CVHM2109 50 1,67% 14,120 15 81,200 (0) (50) 98,650 3.8 10/02/2022 CVHM2110 470 -2.1% 22,590 91 81,200 (0) (50) 98,650 3.8 10/02/2022 CVHM2111 470 -2.1% 22,590 91 81,200 24 (446) 88,890 20.0 27/04/2022 CVHM2111 470 -2.1% 22,590 91 81,200 24 (446) 88,890 20.0 27/04/2022 CVHM2111 80 -11.1% 21,280 15 81,200 0 (80) 84,000 10.0 10/02/2022 CVHM2111 60 61 1,5% 20,560 98 81,200 29 (631) 90,000 10.0 10/07/2022 CVHM2114 60 1,5% 20,560 98 81,200 29 (631) 90,000 10.0 10/07/2022 CVHM2114 60 1,5% 20,560 98 81,200 29 (631) 90,000 10.0 10.0 17/02/2022 CVHM2101 1,020 2,0% 7,410 238 81,200 290 (730) 87,680 16.0 21/09/2022 CVHM2201 1,220 0.8% 12,480 237 81,200 394 (836) 93,000 10.0 09/04/2022 CVHM2201 1,220 0.8% 12,480 237 81,200 394 (836) 93,000 10.0 09/04/2022 CVIC2106 1,800 0.9% 59.00 72 96,400 478 (1,322) 39,000 10.0 09/04/2022 CVIC2109 2,210 -17.2% 320 118 96,400 433 (1,777) 102,000 10.0 09/04/2022 CVIC2109 2,210 -17.2% 320 118 96,400 433 (1,777) 102,000 10.0 09/04/2022 CVIC2109 2,210 -17.2% 320 118 96,400 433 (1,777) 102,000 10.0 09/04/2022 CVIC2109 2,210 -17.2% 320 118 96,400 433 (1,777) 102,000 10.0 09/04/2022 CVIC2109 2,210 -17.2% 320 118 96,400 433 (1,777) 102,000 10.0 09/04/2022 CVIC2101 1,330 0,0% 5,500 118 96,400 433 (1,777) 102,000 10.0 09/04/2022 CVIC2101 1,330 3,286 5,500 48,800 3,330 70 35,900 17 (1,313) 40,830 2.2 06/04/2022 C	CSTB2201	2,190	6.8%	63,350	238	35,550	1,499	(691)	29,890	5.0	21/09/2022
CTCB2108	CSTB2202	4,960	7.8%	68,490	237	35,550	3,876	(1,084)	29,500	2.0	20/09/2022
CTCB2109 1,370 4,6% 46,870 40 52,400 654 (716) 50,000 4.0 07/03/2022 CTCB2111 1,00 -16,7% 42,960 15 52,400 1 (93) 54,000 7.0 10/02/2022 CTCB2111 1,420 11.8% 9,020 70 52,400 76 (1,344) 55,550 4.0 66/04/2022 CTCB2112 1,300 7.4% 112,290 156 52,400 462 (838) 55,000 5.0 01/07/2022 CTCB2112 1,300 7.4% 112,290 156 52,400 140 (838) 55,000 4.0 20/09/2022 CTCB2201 2,280 5.6% 34,510 237 52,400 1,018 (1,252) 55,000 4.0 20/09/2022 CTPB2101 3,000 -3.2% 1,570 70 39,200 1,628 (1,372) 33,330 3.7 66/04/2022 CTPB2201 1,600 -5.9% 8,670 237 39,200 799 (801) 42,000 4.0 20/09/2022 CVHM210 50 -16,7% 14,120 15 81,200 (0) (60) 99,650 3.8 10/02/2022 CVHM2110 760 1.3% 31,520 40 81,200 19 (741) 84,990 7.6 07/03/2022 CVHM2111 470 -2.1% 22,590 91 81,200 24 (446) 88,890 7.6 07/03/2022 CVHM2111 470 -2.1% 22,590 91 81,200 24 (446) 88,890 20.0 27/04/2022 CVHM2113 18,20 5.9% 14,180 156 81,200 337 (1,283) 90,000 5.0 01/07/2022 CVHM2114 660 1.5% 20,550 98 81,200 29 (631) 90,000 5.0 01/07/2022 CVHM2115 90 3.5% 57,880 203 81,200 29 (631) 90,000 5.0 01/07/2022 CVHM2201 1,220 0.8% 7,410 238 81,200 29 (730) 87,680 16.0 21/09/2022 CVHM2201 1,220 0.8% 7,410 238 81,200 290 (730) 87,680 16.0 21/09/2022 CVHM2201 1,220 0.8% 7,410 238 81,200 290 (730) 87,680 16.0 21/09/2022 CVHC2106 700 -5.4% 17,700 91 96,400 114 (586) 98,890 20.0 27/04/2022 CVC2107 1,800 0.0% 5,900 72 96,400 478 (1,322) 93,000 10.0 08/04/2022 CVC2107 1,800 0.0% 5,900 72 96,400 478 (1,322) 93,000 10.0 08/04/2022 CVC2107 1,500 0.0% 5,500 72 96,400 478 (1,322) 93,000 10.0 08/04/2022 CVC2107 1,500 0.0% 5,500 72 96,400 478 (1,322) 93,000 10.0 08/04/2022 CVC2109 2,210 17,2% 320 118 96,400 433 (1,777) 102,000 5.0 24/05/2022 CVC2107 1,500 0.0% 5,500 72 96,400 69 (1,161) 102,000 10.0 08/04/2022 CVC2107 1,500 0.0% 5,500 72 96,400 69 (1,161) 102,000 10.0 08/04/2022 CVC2107 1,500 0.0% 5,500 70 96,400 69 (1,161) 102,000 10.0 08/04/2022 CVC2107 1,500 0.0% 5,500 70 96,400 69 (1,161) 102,000 10.0 08/04/2022 CVC2107 1,500 0.0% 5,500 70 96,400 69 (1,161) 102,000 10.0 08/04/2022 CVC210 1,500 0.0% 5,500 70 96,40	CTCB2105	2,550	3.2%	31,370	98	52,400	1,552	(998)	45,000	5.0	04/05/2022
CTCB2110 100 -16.7% 42.980 15 52.400 1 1 (99) 54.000 7.0 10/02/2022 CTCB2111 1,420 11.8% 9,020 70 52.400 76 (1,344) 56.350 4.0 06/04/2022 CTCB2112 1,300 7.4% 112.290 156 52.400 462 (838) 55.000 5.0 01/07/2022 CTCB2201 2,280 5.6% 34.510 237 52.400 1.018 (1,262) 55.000 4.0 20/09/2022 CTCB2101 3,000 -3.2% 1,570 70 39.200 1.628 (1,372) 33.330 3.7 06/04/2022 CTPB2101 3,000 -5.9% 8.670 237 39.200 799 (80) 4.0 2,000/2022 CVHM2109 50 -16.7% 14.120 15 81.200 (0) (50) 98.650 3.8 10/02/2022 CVHM2110 760 1.3% 31,520 40 81,200 19 (741 84,990 7.6 07/03/2022 CVHM2111 470 -2.1% 22.590 91 81,200 24 (446) 88,890 20.0 27/04/2022 CVHM2112 80 -11.1% 21,250 15 81,200 0 (80) 84,000 10.0 10/02/2022 CVHM2113 1,620 5.9% 14,180 156 81,200 337 (1,263) 90,000 5.0 01/07/2022 CVHM2114 660 1.5% 20,550 98 81,200 29 (631) 90,000 16.0 04/05/2022 CVHM2115 900 3.5% 57,880 203 81,200 199 (701) 94,000 10.0 17/08/2022 CVHM2202 1,220 0.8% 12,480 237 81,200 384 (836) 93,000 8.0 20/09/2022 CVHM2202 1,220 0.8% 12,480 237 81,200 384 (836) 93,000 8.0 20/09/2022 CVIC2106 700 -5.4% 1,700 91 96,400 114 (586) 98,890 20.0 27/04/2022 CVIC2107 1,800 0.0% 5,900 72 96,400 144 (586) 98,890 20.0 27/04/2022 CVIC2108 870 0.0% 15,510 238 96,400 360 (79) 103,980 16.0 24/09/2022 CVIC2101 1,230 1,77% 12,370 70 98,6400 478 (1,377) 100,000 16.0 04/05/2022 CVIC2101 1,230 1,77% 12,370 70 96,400 478 (1,377) 102,000 5.0 24/05/2022 CVIC2101 1,300 1,77% 12,370 70 96,400 478 (1,377) 102,000 5.0 24/05/2022 CVINM2112 770 11.6% 17,160 72 79,700 0 (770) 91,470 7.9 08/04/2022 CVINM2114 850 7.0% 8,330 238 79,700 1 (30) (30) 97,260 19.7 27/04/2022 CVNM2112 770 11.6% 17,160 72 79,700 0 (770) 91,470 7.9 08/04/202 CVNM2111 300 3,2% 14,040 91 79,700 0 (770) 91,470 7.9 08/04/202 CVNM2111 480 7.0% 8,330 238 79,700 1 (30) (30) 97,260 19.7 27/04/2022 CVNM2111 500 2.5% 61,620 40 35,900 23 (688) 30,000 4.0 07/03/2022 CVNM2111 770 11.6% 17,600 40 35,900 23 (688) 30,000 4.0 07/03/2022 CVNM2111 800 3,44% 43,240 98 33,900 845 (545) 30,000 4.0 07/03/2022 CVNB2110 1,330 6.1% 48,210 98 33,900 992 (688) 32	CTCB2108	1,420	5.2%	1,000	47	52,400	13	(1,407)	58,000	1.0	14/03/2022
CTCB21111         1,420         11.8%         9,020         70         52,400         76         (1,344)         56,350         4.0         06/04/2022           CTCB21121         1,300         7.4%         112,290         156         52,400         462         (83.8)         55,000         4.0         20/09/2022           CTCB2201         2,280         5.6%6         34,510         237         52,400         1,628         (1,372)         33,330         3.7         06/04/2022           CTPB2201         1,600         -5.9%         8,670         237         39,200         1,628         (1,372)         33,330         3.7         06/04/2022           CVHM2110         760         1.3%         31,520         40         81,200         (0)         (0)         98,650         3.8         10/02/2022           CVHM2111         470         -2.1%         22,590         91         81,200         19         (741)         84,990         7.6         07/04/2022           CVHM2111         480         -11,1%         21,250         15         81,200         33         (1,263)         99,000         10.0         10/02/202           CVHM2114         680         -15,5%         20,555	CTCB2109	1,370	4.6%	46,870	40	52,400	654	(716)	50,000	4.0	07/03/2022
CTCB2112 1,300 7,4% 112,290 156 52,400 462 (838) 55,000 5.0 01/07/2022 CTCB2201 2,280 5.6% 34,510 237 52,400 1,018 (1,262) 55,000 4.0 20/09/2022 CTPB2101 3,000 3.2% 1,570 70 39,200 1,628 (1,372) 33,330 3.7 66/04/2022 CTPB2201 1,600 5.9% 8,670 237 39,200 799 (801) 42,000 4.0 20/09/2022 CVHM2109 50 -16.7% 14,120 15 81,200 (0) (50) 98,650 3.8 10/02/2022 CVHM2110 760 1,3% 31,520 40 81,200 19 (741) 84,990 7.6 07/03/2022 CVHM2111 470 -2.1% 22,590 91 81,200 24 (446) 88,890 2.0 27/04/2022 CVHM2112 80 -11.1% 21,250 15 81,200 0 (80) 84,000 10.0 10/02/2022 CVHM2113 1,620 5.9% 14,180 156 81,200 337 (1,283) 90,000 5.0 01/07/2022 CVHM2114 660 1.5% 20,550 98 81,200 29 (631) 90,000 16.0 04/05/2022 CVHM2115 900 3.5% 57,880 203 81,200 199 (770) 94,000 10.0 17/08/2022 CVHM2202 1,220 0.8% 12,800 239 81,200 290 (730) 87,680 16.0 21/09/2022 CVHM2202 1,220 0.8% 12,480 237 81,200 384 (836) 93,000 8.0 20/09/2022 CVHC2107 1,800 0.0% 5,900 72 96,400 114 (586) 98,890 20.0 27/04/2022 CVIC2108 870 0.0% 28,070 98 96,400 114 (586) 98,890 20.0 27/04/2022 CVIC2109 2,210 -17.2% 320 118 96,400 433 (1,777) 102,000 16.0 04/05/2022 CVIC2101 1,230 1.7% 12,370 70 96,400 478 (1,322) 93,000 10.0 06/04/2022 CVIC2210 1,230 1.7% 12,370 70 96,400 433 (1,777) 102,000 10.0 06/04/2022 CVIC2210 1,230 1.7% 12,370 70 96,400 433 (1,777) 102,000 10.0 06/04/2022 CVIC2210 1,230 1.7% 12,370 70 96,400 433 (1,777) 102,000 10.0 06/04/2022 CVIC2210 1,230 1.7% 12,370 70 96,400 43 (1,372) 38,510 10.0 06/04/2022 CVIC2210 1,260 0.0% 15,510 238 96,400 360 (790) 103,980 16.0 21/09/2022 CVIC2210 1,260 0.0% 15,510 238 96,400 360 (790) 103,980 16.0 21/09/2022 CVIC2210 1,260 0.0% 15,510 238 96,400 360 (790) 103,980 16.0 21/09/2022 CVIC2201 1,150 0.0% 15,510 238 96,400 360 (790) 103,980 16.0 21/09/2022 CVIC2201 1,150 0.0% 15,510 238 96,400 360 (790) 103,980 16.0 21/09/2022 CVIC2201 1,150 0.0% 15,510 238 96,400 360 (790) 103,980 16.0 21/09/2022 CVIC2201 1,150 0.0% 15,510 238 96,400 360 (790) 103,980 16.0 21/09/2022 CVIC2201 1,150 0.0% 15,510 2.0% 15,510 2.0% 15,510 2.0% 15,510 2.0% 1	CTCB2110	100	-16.7%	42,960	15	52,400	1	(99)	54,000	7.0	10/02/2022
CTCB2201         2,280         5,6%         34,510         237         52,400         1,018         (1,262)         55,000         4.0         20/09/2022           CTPB2101         3,000         -3,2%         1,570         70         39,200         1,628         (1,372)         33,330         3.7         06/04/2022           CTPB2201         1,800         -5.9%         8,670         237         39,200         799         (801)         42,000         4.0         20/09/2022           CVHM2110         760         1,3%         31,520         40         81,200         19         (741)         84,990         7.6         07/03/2022           CVHM2111         470         -2.1%         22,590         91         81,200         0         (80)         84,000         10.0         10/02/2022           CVHM2111         460         1.5%         20,550         98         81,200         337         (1,283)         90,000         16.0         04/07/2022           CVHM2114         660         1.5%         20,550         98         81,200         290         (730)         87,680         16.0         21/09/2022           CVHM2115         900         3.5%         57,880         2	CTCB2111	1,420	11.8%	9,020	70	52,400	76	(1,344)	56,350	4.0	06/04/2022
CTPB2101         3,000         -3.2%         1,570         70         39,200         1,628         (1,372)         33,330         3.7         06/04/2022           CTPB2201         1,600         -5.9%         8,670         237         39,200         799         (801)         42,000         4.0         20/09/2022           CVHM2110         760         1.3%         31,520         40         81,200         19         (741)         84,990         7.6         07/03/2022           CVHM2111         470         -2.1%         22,590         91         81,200         24         (446)         88,890         20.0         27/04/2022           CVHM2112         80         -11,1%         21,250         15         81,200         0         (80)         84,000         10.0         10/07/2022           CVHM2113         1,620         5.9%         14,180         156         81,200         29         (631)         90,000         16.0         04/05/2022           CVHM2115         900         3.5%         57,880         20,381,200         199         (701)         94,000         10.0         10.07/07/2022           CVHM2151         90         0.3%         57,880         23         8	CTCB2112	1,300	7.4%	112,290	156	52,400	462	(838)	55,000	5.0	01/07/2022
CTPB2201         1,600         -5.9%         8,670         237         39,200         799         (801)         42,000         4.0         20/09/2022           CVHM2110         50         -16.7%         14,120         15         81,200         19         (741)         84,990         7.6         07/03/2022           CVHM2111         470         -2.1%         22,590         91         81,200         19         (741)         84,990         7.6         07/03/2022           CVHM2111         470         -2.1%         22,590         91         81,200         0         (80)         84,000         10.0         10/02/2022           CVHM2113         1,620         5.9%         14,180         156         81,200         29         (631)         90,000         5.0         01/07/2022           CVHM2114         660         1.5%         20,550         98         81,200         29         (631)         90,000         16.0         04/05/2022           CVHM2201         1,020         2.0%         7,410         238         81,200         290         (730)         87,680         16.0         21/08/2022           CVIC2106         700         -5.4%         1,700         91	CTCB2201	2,280	5.6%	34,510	237	52,400	1,018	(1,262)	55,000	4.0	20/09/2022
CVHM2110	CTPB2101	3,000	-3.2%	1,570	70	39,200	1,628	(1,372)	33,330	3.7	06/04/2022
CVHM2110         760         1.3%         31,520         40         81,200         19         (741)         84,990         7.6         07/03/2022           CVHM2111         470         -2.1%         22,590         91         81,200         24         (446)         88,890         2.0         27/04/2022           CVHM2112         80         -11.1%         21,250         15         81,200         0         (80)         84,000         10.0         10/02/2022           CVHM2113         1,620         5.9%         14,180         156         81,200         29         (631)         90,000         16.0         04/05/2022           CVHM2115         900         3.5%         57,880         203         81,200         29         (631)         90,000         16.0         04/05/2022           CVHM2201         1,020         2.0%         7,410         238         81,200         290         (730)         87,680         16.0         21/09/2022           CVHM2202         1,220         0.8%         12,480         237         81,200         384         (836)         93,000         8.0         20/09/2022           CVIC2106         700         -5.4%         1,700         91	CTPB2201	1,600	-5.9%	8,670	237	39,200	799	(801)	42,000	4.0	20/09/2022
CVHM2111	CVHM2109	50	-16.7%	14,120	15	81,200	(0)	(50)	98,650	3.8	10/02/2022
CVHM2112 80 -11.1% 21,250 15 81,200 0 (80) 84,000 10.0 10/02/2022 CVHM2113 1,620 5.9% 14,180 156 81,200 337 (1,283) 90,000 5.0 01/07/2022 CVHM2114 660 1.5% 20,550 98 81,200 29 (631) 90,000 16.0 04/05/2022 CVHM2115 900 3.5% 57,880 203 81,200 199 (701) 94,000 10.0 17/08/2022 CVHM2201 1,020 2.0% 7,410 238 81,200 290 (730) 87,680 16.0 21/09/2022 CVHM2202 1,220 0.8% 12,480 237 81,200 384 (836) 93,000 8.0 20/09/2022 CVIC2106 700 -5.4% 1,700 91 96,400 114 (586) 98,890 20.0 27/04/2022 CVIC2107 1,800 0.0% 5,900 72 96,400 114 (586) 98,890 20.0 27/04/2022 CVIC2108 870 0.0% 28,070 98 96,400 133 (737) 100,000 16.0 04/05/2022 CVIC2108 870 0.0% 28,070 98 96,400 133 (737) 100,000 16.0 04/05/2022 CVIC2108 2,210 -17,2% 320 118 96,400 433 (1,777) 102,000 5.0 24/05/2022 CVIC2101 1,150 0.0% 15,510 238 96,400 360 (790) 103,980 16.0 21/09/2022 CVIC2101 1,150 0.0% 15,510 238 96,400 360 (790) 103,980 16.0 21/09/2022 CVIC2103 590 -4.8% 890 91 121,100 24 (566) 130,000 20.0 27/04/2022 CVIM2111 320 3.2% 14,040 91 79,700 0 (320) 97,260 19.7 27/04/2022 CVIM2113 530 3.2% 14,040 91 79,700 0 (320) 97,260 19.7 27/04/2022 CVIM2113 530 8.2% 5,250 98 79,700 0 (770) 91,470 7.9 96,04/2022 CVIM2113 530 8.2% 5,250 98 79,700 0 (530) 95,200 15.7 04/05/2022 CVIM2114 850 70.0% 3,250 118 79,700 7 (843) 94,420 4.9 24/05/2022 CVIM2114 850 70.0% 3,250 118 79,700 7 (843) 94,420 4.9 24/05/2022 CVIM2110 1,330 27.9% 8,330 70 35,900 17 (1,313) 40,830 2.2 06/04/2022 CVPB2108 1.090 22.5% 61,620 40 35,900 233 (867) 35,810 2.8 07/03/2022 CVPB2108 1.090 22.5% 61,620 40 35,900 233 (867) 35,810 2.8 07/03/2022 CVPB2101 1,330 27.9% 8,330 70 35,900 618 (1,392) 34,000 4.0 20/04/2022 CVPB2101 1,330 6.1% 48,210 98 33,900 845 (545) 30,000 5.0 04/05/2022 CVRE2110 1,450 9.8% 135,490 40 33,900 845 (545) 30,000 5.0 04/05/2022 CVRE2110 1,450 9.8% 135,490 40 33,900 845 (545) 30,000 5.0 04/05/2022 CVRE2100 1,450 9.8% 135,490 40 33,900 826 (688) 30,000 8.0 27/04/2022 CVRE2110 1,450 9.8% 135,490 40 33,900 992 (698) 32,000 2.0 01/03/2022 CVRE2110 1,450 9.8% 135,490 40 33,900 992 (698) 32,	CVHM2110	760	1.3%	31,520	40	81,200	19	(741)	84,990	7.6	07/03/2022
CVHM2113	CVHM2111	470	-2.1%	22,590	91	81,200	24	(446)	88,890	20.0	27/04/2022
CVHM2114 660 1.5% 20,550 98 81,200 29 (631) 90,000 16.0 04/05/2022 CVHM2115 900 3.5% 57,880 203 81,200 199 (701) 94,000 10.0 17/08/2022 CVHM2201 1,020 2.0% 7,410 238 81,200 290 (730) 87,680 16.0 21/09/2022 CVHM2202 1,220 0.8% 12,480 237 81,200 384 (836) 93,000 8.0 20/09/2022 CVIC2106 700 5.4% 1,700 91 96,400 114 (586) 98,890 20.0 27/04/2022 CVIC2107 1,800 0.0% 5,900 72 96,400 478 (1,322) 93,000 10.0 08/04/2022 CVIC2108 870 0.0% 28,070 98 96,400 133 (737) 100,000 16.0 04/05/2022 CVIC2109 2,210 -17,2% 320 118 96,400 433 (1,777) 102,000 5.0 24/05/2022 CVIC2101 1,230 1.7% 12,370 70 96,400 69 (1,161) 102,000 10.0 06/04/2022 CVIC2201 1,150 0.0% 15,510 238 96,400 360 (790) 103,980 16.0 21/09/2022 CVIM2113 320 3.2% 14,040 91 79,700 0 (320) 97,260 19,7 27/04/2022 CVIM2112 770 11.6% 17,160 72 79,700 0 (530) 95,200 15.7 04/05/2022 CVIM2113 530 8.2% 5,250 98 79,700 0 (530) 95,200 15.7 04/05/2022 CVIM2114 850 70.0% 3,250 118 79,700 7 (843) 94,420 4.9 24/05/2022 CVIM2101 13.8% 3,330 238 79,700 17 (843) 94,420 4.9 24/05/2022 CVIM2101 13.8% 3,330 238 79,700 17 (843) 94,420 4.9 24/05/2022 CVIM2101 1,330 27.9% 8,330 70 35,900 17 (1,313) 40,830 2.2 06/04/2022 CVPB2107 1,260 26.0% 11,190 47 35,900 23 (857) 35,810 2.8 07/03/2022 CVPB2101 1,330 27.9% 8,330 70 35,900 17 (1,313) 40,830 2.2 06/04/2022 CVPB2101 1,330 27.9% 8,330 70 35,900 17 (1,313) 40,830 2.2 06/04/2022 CVPB2101 1,330 27.9% 8,330 70 35,900 17 (1,313) 40,830 2.2 06/04/2022 CVPB2101 1,300 6.1% 53,000 40 33,900 522 (368) 30,000 8.0 27/04/2022 CVRE2105 1,390 6.1% 48,210 98 33,900 522 (368) 30,000 8.0 27/04/2022 CVRE2105 1,390 6.1% 48,210 98 33,900 522 (368) 30,000 8.0 27/04/2022 CVRE2101 1,450 9.8% 135,490 40 33,900 522 (368) 30,000 8.0 27/04/2022 CVRE2101 1,450 98% 135,490 40 33,900 522 (368) 30,000 8.0 27/04/2022 CVRE2103 1,450 98% 135,490 40 33,900 522 (368) 30,000 8.0 27/04/2022 CVRE2110 1,450 98% 135,490 40 33,900 522 (368) 30,000 8.0 27/04/2022 CVRE2110 1,450 98% 135,490 40 33,900 522 (368) 30,000 8.0 27/04/2022 CVRE2110 1,450 98% 135,490 40 33,900 522 (368) 30,000 4	CVHM2112	80	-11.1%	21,250	15	81,200	0	(80)	84,000	10.0	10/02/2022
CVHM2115 900 3.5% 57,880 203 81,200 199 (701) 94,000 10.0 17/08/2022 CVHM2201 1,020 2.0% 7,410 238 81,200 290 (730) 87,680 16.0 21/09/2022 CVHM2202 1,220 0.8% 12,480 237 81,200 384 (836) 93,000 8.0 20/09/2022 CVIC2106 700 -5.4% 1,700 91 96,400 114 (586) 98,890 20.0 27/04/2022 CVIC2107 1,800 0.0% 5,900 72 96,400 478 (1,322) 93,000 10.0 08/04/2022 CVIC2108 870 0.0% 28,070 98 96,400 133 (737) 100,000 16.0 04/05/2022 CVIC2109 2,210 -17.2% 320 118 96,400 433 (1,777) 102,000 5.0 24/05/2022 CVIC2109 2,210 -17.2% 320 118 96,400 433 (1,777) 102,000 5.0 24/05/2022 CVIC2101 1,230 1.7% 12,370 70 96,400 69 (1,161) 102,000 10.0 06/04/2022 CVIC2201 1,150 0.0% 890 91 121,100 24 (566) 130,000 20.0 27/04/2022 CVIC2201 1,150 0.0% 890 91 121,100 24 (566) 130,000 20.0 27/04/2022 CVIM2111 320 3.2% 14,040 91 79,700 0 (320) 97,260 19.7 27/04/2022 CVIM2112 770 11.6% 17,160 72 79,700 0 (320) 97,260 19.7 27/04/2022 CVIM2112 770 11.6% 17,160 72 79,700 0 (530) 95,200 15.7 04/05/2022 CVIM2114 850 70.0% 3,250 118 79,700 7 (843) 94,420 4.9 24/05/2022 CVIM2114 850 70.0% 3,250 118 79,700 7 (843) 94,420 4.9 24/05/2022 CVIM2114 850 70.0% 3,250 118 79,700 7 (843) 94,420 4.9 24/05/2022 CVIM2114 850 70.0% 3,250 118 79,700 137 (773) 88,510 15.7 21/09/2022 CVPB2108 1,090 22.5% 61,620 40 35,900 233 (857) 35,810 2.8 07/03/2022 CVPB2108 1,090 22.5% 61,620 40 35,900 233 (857) 35,810 2.8 07/03/2022 CVPB2101 1,330 27.9% 8,330 70 35,900 17 (1,313) 40,830 2.2 06/04/2022 CVPB2101 1,300 18.6% 54,400 237 35,900 618 (1,392) 34,000 4.0 20/04/2022 CVPB2101 1,400 16.2% 18.290 84 35,900 618 (1,392) 34,000 4.0 20/04/2022 CVRE2105 1,390 6.1% 48,210 98 33,900 845 (545) 30,000 8.0 27/04/2022 CVRE2105 1,390 6.1% 48,210 98 33,900 845 (545) 30,000 8.0 27/04/2022 CVRE2109 1,450 98,8% 135,490 40 33,900 1,242 (208) 29,000 4.0 07/03/2022 CVRE2110 1,690 37.4% 93,720 34 33,900 992 (688) 32,000 2.0 01/03/2022 CVRE2110 1,690 37.4% 93,720 34 33,900 992 (689) 32,000 4.0 04/05/2022 CVRE2111 1,690 37.4% 93,720 34 33,900 1242 (878) 35,000 4.0 04/05/2022 CVRE2111 1,690 37.4% 93,720 34 33	CVHM2113	1,620	5.9%	14,180	156	81,200	337	(1,283)	90,000	5.0	01/07/2022
CVHM2201         1,020         2.0%         7,410         238         81,200         290         (730)         87,680         16.0         21/09/2022           CVHM2202         1,220         0.8%         12,480         237         81,200         384         (836)         93,000         8.0         20/09/2022           CVIC2106         700         -5.4%         1,700         91         96,400         114         (5686)         98,890         20.0         27/04/2022           CVIC2107         1,800         0.0%         5,900         72         96,400         478         (1,322)         93,000         10.0         08/04/2022           CVIC2108         870         0.0%         28,070         98         96,400         133         (737)         100,000         16.0         04/05/2022           CVIC2109         2,210         17.2%         320         118         96,400         69         (1,161)         102,000         10.0         06/04/2022           CVIC2101         1,50         0.0%         15,510         238         96,400         360         (790)         103,980         16.0         21/09/2022           CVNM2111         320         3.2%         14,040         <	CVHM2114	660	1.5%	20,550	98	81,200	29	(631)	90,000	16.0	04/05/2022
CVHM2202 1,220 0.8% 12,480 237 81,200 384 (836) 93,000 8.0 20/09/2022 CVIC2106 700 -5.4% 1,700 91 96,400 114 (586) 98,890 20.0 27/04/2022 CVIC2107 1,800 0.0% 5,900 72 96,400 478 (1,322) 93,000 10.0 08/04/2022 CVIC2108 870 0.0% 28,070 98 96,400 433 (1,777) 100,000 16.0 04/05/2022 CVIC2109 2,210 -17.2% 320 118 96,400 433 (1,777) 102,000 5.0 24/05/2022 CVIC2110 1,230 1.7% 12,370 70 96,400 69 (1,161) 102,000 10.0 06/04/2022 CVIC2201 1,150 0.0% 15,510 238 96,400 360 (790) 103,980 16.0 21/09/2022 CVIC2103 590 -4.8% 890 91 121,100 24 (566) 130,000 20.0 27/04/2022 CVIM2111 320 3.2% 14,040 91 79,700 0 (320) 97,260 19.7 27/04/2022 CVIM2112 770 11.6% 17,160 72 79,700 0 (320) 97,260 19.7 27/04/2022 CVMM2112 530 8.2% 5,250 98 79,700 0 (530) 95,200 15.7 04/05/2022 CVIM2114 850 70.0% 3,250 118 79,700 7 (843) 94,420 4.9 24/05/2022 CVIM2114 850 70.0% 3,250 118 79,700 137 (773) 88,510 15.7 21/09/2022 CVPB2107 1,260 26.0% 11,190 47 35,900 2 (1,258) 41,080 0.6 14/03/2022 CVPB2107 1,260 26.0% 11,190 47 35,900 2 (1,258) 41,080 0.6 14/03/2022 CVPB2108 1,090 22.5% 61,620 40 35,900 233 (857) 35,810 2.8 07/03/2022 CVPB2101 1,330 27.9% 8,330 70 35,900 17 (1,313) 40,830 2.2 06/04/2022 CVPB2101 1,330 27.9% 8,330 70 35,900 618 (1,392) 34,000 4.0 20/04/2022 CVPB2111 2,010 16.2% 18,290 84 35,900 618 (1,392) 34,000 4.0 20/04/2022 CVPB2101 1,300 6.1% 48,210 98 33,900 845 (545) 30,000 5.0 04/05/2022 CVPB2101 1,400 18.6% 54,400 237 35,900 622 (778) 37,000 5.0 20/09/2022 CVRE2105 1,390 6.1% 48,210 98 33,900 845 (545) 30,000 5.0 04/05/2022 CVRE2101 890 18.7% 154,200 91 33,900 1,242 (208) 29,000 4.0 07/03/2022 CVRE2110 890 18.7% 154,200 91 33,900 992 (698) 32,000 2.0 01/03/2022 CVRE2111 8,90 37.4% 93,720 34 33,900 992 (698) 32,000 2.0 01/03/2022 CVRE2111 4,000 6.1% 530 118 33,900 146 (698) 35,000 4.0 04/05/2022 CVRE2111 4,000 6.1% 530 118 33,900 146 (698) 35,000 1.0 04/05/2022 CVRE2112 1,690 37.4% 93,720 34 33,900 992 (698) 32,000 2.0 01/03/2022 CVRE2111 4,000 6.1% 530 118 33,900 146 (2,305) 34,000 1.0 04/05/2022 CVRE2111 4,000 6.1% 530 118 33,900 1	CVHM2115	900	3.5%	57,880	203	81,200	199	(701)	94,000	10.0	17/08/2022
CVIC2106 700 -5.4% 1,700 91 96,400 114 (586) 98,890 20.0 27/04/2022 CVIC2107 1,800 0.0% 5,900 72 96,400 478 (1,322) 93,000 10.0 08/04/2022 CVIC2108 870 0.0% 28,070 98 96,400 133 (737) 100,000 16.0 04/05/2022 CVIC2109 2,210 -17.2% 320 118 96,400 433 (1,777) 102,000 5.0 24/05/2022 CVIC2110 1,230 1,7% 12,370 70 96,400 69 (1,161) 102,000 10.0 06/04/2022 CVIC2201 1,150 0.0% 15,510 238 96,400 360 (790) 103,980 16.0 21/09/2022 CVJC2103 590 -4.8% 890 91 121,100 24 (566) 130,000 20.0 27/04/2022 CVJM2111 320 3,2% 14,040 91 79,700 0 (320) 97,260 19.7 27/04/2022 CVNM2112 770 11.6% 17,160 72 79,700 0 (770) 91,470 7.9 08/04/2022 CVMM2113 530 8,2% 5,250 98 79,700 0 (770) 91,470 7.9 08/04/2022 CVMM2114 850 70.0% 3,250 118 79,700 7 (843) 94,420 4.9 24/05/2022 CVMM2201 910 13.8% 3,330 238 79,700 137 (773) 88,510 15.7 21/09/2022 CVPB2107 1,260 26.0% 11,190 47 35,900 2 (1,258) 41,080 0.6 14/03/2022 CVPB2108 1,090 22.5% 61,620 40 35,900 233 (857) 35,810 2.8 07/03/2022 CVPB2110 1,330 27.9% 8,330 70 35,900 17 (1,313) 40,830 2.2 06/04/2022 CVPB2101 1,400 18.6% 54,400 237 35,900 622 (778) 37,000 5.0 20/04/2022 CVPB2101 1,400 18.6% 54,400 237 35,900 622 (778) 37,000 5.0 20/04/2022 CVPB2101 1,400 18.6% 54,400 237 35,900 622 (778) 37,000 5.0 20/04/2022 CVRE2105 1,390 6.1% 48,210 98 33,900 845 (545) 30,000 5.0 04/05/2022 CVRE2101 890 1.87% 154,200 91 33,900 992 (698) 32,000 4.0 04/05/2022 CVRE2110 890 1.87% 154,200 91 33,900 992 (698) 32,000 2.0 01/03/2022 CVRE2110 890 1.87% 154,200 91 33,900 992 (698) 32,000 2.0 01/03/2022 CVRE2111 1,600 37.4% 93,720 34 33,900 992 (698) 32,000 2.0 01/03/2022 CVRE2111 1,600 37.4% 93,720 34 33,900 992 (698) 32,000 2.0 01/03/2022 CVRE2111 1,600 37.4% 93,720 34 33,900 992 (698) 32,000 2.0 01/03/2022 CVRE2111 1,600 37.4% 93,720 34 33,900 992 (698) 32,000 2.0 01/03/2022 CVRE2111 1,600 37.4% 93,720 34 33,900 992 (698) 32,000 4.0 04/05/2022 CVRE2111 1,600 37.4% 93,720 34 33,900 992 (698) 32,000 2.0 01/03/2022 CVRE2111 1,600 37.4% 93,720 34 33,900 992 (698) 32,000 2.0 01/03/2022 CVRE2111 1,600 6.1% 530 118 33,900	CVHM2201	1,020	2.0%	7,410	238	81,200	290	(730)	87,680	16.0	21/09/2022
CVIC2107         1,800         0.0%         5,900         72         96,400         478         (1,322)         93,000         10.0         08/04/2022           CVIC2108         870         0.0%         28,070         98         96,400         133         (737)         100,000         16.0         04/05/2022           CVIC2109         2,210         -17.2%         320         118         96,400         433         (1,777)         102,000         5.0         24/05/2022           CVIC2210         1,230         1.7%         12,370         70         96,400         69         (1,161)         102,000         10.0         06/04/2022           CVIC2201         1,150         0.0%         15,510         238         96,400         360         (790)         103,980         16.0         21/09/2022           CVIC2201         1,150         0.0%         15,510         238         96,400         360         (790)         103,980         16.0         21/09/2022           CVINIZ2103         590         -4.8%         890         91         121,100         24         (566)         130,000         20.0         27/04/2022           CVNM2111         320         3.2.8         17,160	CVHM2202	1,220	0.8%	12,480	237	81,200	384	(836)	93,000	8.0	20/09/2022
CVIC2108         870         0.0%         28,070         98         96,400         133         (737)         100,000         16.0         04/05/2022           CVIC2109         2,210         -17.2%         320         118         96,400         433         (1,777)         102,000         5.0         24/05/2022           CVIC2101         1,230         1.7%         12,370         70         96,400         69         (1,161)         102,000         10.0         06/04/2022           CVIC2201         1,150         0.0%         15,510         238         96,400         360         (790)         103,980         16.0         21/09/2022           CVJC2103         590         -4.8%         890         91         121,100         24         (566)         130,000         20.0         27/04/2022           CVNM2111         320         3.2%         14,040         91         79,700         0         (320)         97,260         19.7         27/04/2022           CVNM2112         770         11.6%         17,160         72         79,700         0         (770)         91,470         7.9         98/04/2022           CVNM2113         530         8.2%         5,250         98 <td>CVIC2106</td> <td>700</td> <td>-5.4%</td> <td>1,700</td> <td>91</td> <td>96,400</td> <td>114</td> <td>(586)</td> <td>98,890</td> <td>20.0</td> <td>27/04/2022</td>	CVIC2106	700	-5.4%	1,700	91	96,400	114	(586)	98,890	20.0	27/04/2022
CVIC2109         2,210         -17.2%         320         118         96,400         433         (1,777)         102,000         5.0         24/05/2022           CVIC2110         1,230         1.7%         12,370         70         96,400         69         (1,161)         102,000         10.0         06/04/2022           CVIC2201         1,150         0.0%         15,510         238         96,400         360         (790)         103,980         16.0         21/09/2022           CVJC2103         590         -4.8%         890         91         121,100         24         (566)         130,000         20.0         27/04/2022           CVNM2111         320         3.2%         14,040         91         79,700         0         (320)         97,260         19.7         27/04/2022           CVNM2112         770         11.6%         17,160         72         79,700         0         (770)         91,470         7.9         08/04/2022           CVNM2112         770         11.6%         17,160         72         79,700         0         (530)         95,200         15.7         04/05/2022           CVNM2113         530         8.2%         5,250         98	CVIC2107	1,800	0.0%	5,900	72	96,400	478	(1,322)	93,000	10.0	08/04/2022
CVIC2110         1,230         1.7%         12,370         70         96,400         69         (1,161)         102,000         10.0         06/04/2022           CVIC2201         1,150         0.0%         15,510         238         96,400         360         (790)         103,980         16.0         21/09/2022           CVJC2103         590         -4.8%         890         91         121,100         24         (566)         130,000         20.0         27/04/2022           CVNM2111         320         3.2%         14,040         91         79,700         0         (320)         97,260         19.7         27/04/2022           CVNM2112         770         11.6%         17,160         72         79,700         0         (770)         91,470         7.9         08/04/2022           CVNM2113         530         8.2%         5,250         98         79,700         0         (530)         95,200         15.7         04/05/2022           CVNM2114         850         70.0%         3,250         118         79,700         7         (843)         94,420         4.9         24/05/2022           CVPB2107         1,260         26.0%         11,190         47	CVIC2108	870	0.0%	28,070	98	96,400	133	(737)	100,000	16.0	04/05/2022
CVIC2201         1,150         0.0%         15,510         238         96,400         360         (790)         103,980         16.0         21/09/2022           CVJC2103         590         -4.8%         890         91         121,100         24         (566)         130,000         20.0         27/04/2022           CVNM2111         320         3.2%         14,040         91         79,700         0         (320)         97,260         19.7         27/04/2022           CVNM2112         770         11.6%         17,160         72         79,700         0         (770)         91,470         7.9         08/04/2022           CVNM2113         530         8.2%         5,250         98         79,700         0         (530)         95,200         15.7         04/05/2022           CVNM2114         850         70.0%         3,250         118         79,700         7         (843)         94,420         4.9         24/05/2022           CVNB2107         1,260         26.0%         11,190         47         35,900         2         (1,258)         41,080         0.6         14/03/2022           CVPB2107         1,260         26.0%         11,190         47	CVIC2109	2,210	-17.2%	320	118	96,400	433	(1,777)	102,000	5.0	24/05/2022
CVJC2103         590         -4.8%         890         91         121,100         24         (566)         130,000         20.0         27/04/2022           CVNM2111         320         3.2%         14,040         91         79,700         0         (320)         97,260         19.7         27/04/2022           CVNM2112         770         11.6%         17,160         72         79,700         0         (770)         91,470         7.9         08/04/2022           CVNM2113         530         8.2%         5,250         98         79,700         0         (530)         95,200         15.7         04/05/2022           CVNM2114         850         70.0%         3,250         118         79,700         7         (843)         94,420         4.9         24/05/2022           CVNM2201         910         13.8%         3,330         238         79,700         137         (773)         88,510         15.7         21/09/2022           CVPB2107         1,260         26.0%         11,190         47         35,900         2         (1,258)         41,080         0.6         14/03/2022           CVPB2108         1,090         22.5%         61,620         40	CVIC2110	1,230	1.7%	12,370	70	96,400	69	(1,161)	102,000	10.0	06/04/2022
CVNM2111         320         3.2%         14,040         91         79,700         0         (320)         97,260         19.7         27/04/2022           CVNM2112         770         11.6%         17,160         72         79,700         0         (770)         91,470         7.9         08/04/2022           CVNM2113         530         8.2%         5,250         98         79,700         0         (530)         95,200         15.7         04/05/2022           CVNM2114         850         70.0%         3,250         118         79,700         7         (843)         94,420         4.9         24/05/2022           CVNM2201         910         13.8%         3,330         238         79,700         137         (773)         88,510         15.7         21/09/2022           CVPB2107         1,260         26.0%         11,190         47         35,900         2         (1,258)         41,080         0.6         14/03/2022           CVPB2108         1,090         22.5%         61,620         40         35,900         233         (857)         35,810         2.8         07/03/2022           CVPB2110         1,330         27.9%         8,330         70	CVIC2201	1,150	0.0%	15,510	238	96,400	360	(790)	103,980	16.0	21/09/2022
CVNM2112         770         11.6%         17,160         72         79,700         0         (770)         91,470         7.9         08/04/2022           CVNM2113         530         8.2%         5,250         98         79,700         0         (530)         95,200         15.7         04/05/2022           CVNM2114         850         70.0%         3,250         118         79,700         7         (843)         94,420         4.9         24/05/2022           CVNM2201         910         13.8%         3,330         238         79,700         137         (773)         88,510         15.7         21/09/2022           CVPB2107         1,260         26.0%         11,190         47         35,900         2         (1,258)         41,080         0.6         14/03/2022           CVPB2108         1,090         22.5%         61,620         40         35,900         233         (857)         35,810         2.8         07/03/2022           CVPB2110         1,330         27.9%         8,330         70         35,900         17         (1,313)         40,830         2.2         06/04/2022           CVPB2111         2,010         16.2%         18,290         84	CVJC2103	590	-4.8%	890	91	121,100	24	(566)	130,000	20.0	27/04/2022
CVNM2113         530         8.2%         5,250         98         79,700         0         (530)         95,200         15.7         04/05/2022           CVNM2114         850         70.0%         3,250         118         79,700         7         (843)         94,420         4.9         24/05/2022           CVNM2201         910         13.8%         3,330         238         79,700         137         (773)         88,510         15.7         21/09/2022           CVPB2107         1,260         26.0%         11,190         47         35,900         2         (1,258)         41,080         0.6         14/03/2022           CVPB2108         1,090         22.5%         61,620         40         35,900         23         (857)         35,810         2.8         07/03/2022           CVPB2110         1,330         27.9%         8,330         70         35,900         17         (1,313)         40,830         2.2         06/04/2022           CVPB2111         2,010         16.2%         18,290         84         35,900         618         (1,392)         34,000         4.0         20/04/2022           CVRE2101         1,400         18.6%         54,400         237<	CVNM2111	320	3.2%	14,040	91	79,700	0	(320)	97,260	19.7	27/04/2022
CVNM2114         850         70.0%         3,250         118         79,700         7         (843)         94,420         4.9         24/05/2022           CVNM2201         910         13.8%         3,330         238         79,700         137         (773)         88,510         15.7         21/09/2022           CVPB2107         1,260         26.0%         11,190         47         35,900         2         (1,258)         41,080         0.6         14/03/2022           CVPB2108         1,090         22.5%         61,620         40         35,900         233         (857)         35,810         2.8         07/03/2022           CVPB2110         1,330         27.9%         8,330         70         35,900         17         (1,313)         40,830         2.2         06/04/2022           CVPB2111         2,010         16.2%         18,290         84         35,900         618         (1,392)         34,000         4.0         20/04/2022           CVPB2201         1,400         18.6%         54,400         237         35,900         622         (778)         37,000         5.0         20/09/2022           CVRE2105         1,390         6.1%         48,210 <t< td=""><td>CVNM2112</td><td>770</td><td>11.6%</td><td>17,160</td><td>72</td><td>79,700</td><td>0</td><td>(770)</td><td>91,470</td><td>7.9</td><td>08/04/2022</td></t<>	CVNM2112	770	11.6%	17,160	72	79,700	0	(770)	91,470	7.9	08/04/2022
CVNM2201         910         13.8%         3,330         238         79,700         137         (773)         88,510         15.7         21/09/2022           CVPB2107         1,260         26.0%         11,190         47         35,900         2         (1,258)         41,080         0.6         14/03/2022           CVPB2108         1,090         22.5%         61,620         40         35,900         233         (857)         35,810         2.8         07/03/2022           CVPB2110         1,330         27.9%         8,330         70         35,900         17         (1,313)         40,830         2.2         06/04/2022           CVPB2111         2,010         16.2%         18,290         84         35,900         618         (1,392)         34,000         4.0         20/04/2022           CVPB2201         1,400         18.6%         54,400         237         35,900         622         (778)         37,000         5.0         20/09/2022           CVRE2105         1,390         6.1%         48,210         98         33,900         845         (545)         30,000         5.0         04/05/2022           CVRE2109         1,450         9.8%         135,490	CVNM2113	530	8.2%	5,250	98	79,700	0	(530)	95,200	15.7	04/05/2022
CVPB2107         1,260         26.0%         11,190         47         35,900         2         (1,258)         41,080         0.6         14/03/2022           CVPB2108         1,090         22.5%         61,620         40         35,900         233         (857)         35,810         2.8         07/03/2022           CVPB2110         1,330         27.9%         8,330         70         35,900         17         (1,313)         40,830         2.2         06/04/2022           CVPB2111         2,010         16.2%         18,290         84         35,900         618         (1,392)         34,000         4.0         20/04/2022           CVPB2201         1,400         18.6%         54,400         237         35,900         622         (778)         37,000         5.0         20/09/2022           CVRE2105         1,390         6.1%         48,210         98         33,900         845         (545)         30,000         5.0         04/05/2022           CVRE2109         1,450         9.8%         135,490         40         33,900         1,242         (208)         29,000         4.0         07/03/2022           CVRE2110         890         18.7%         154,200	CVNM2114	850	70.0%	3,250	118	79,700	7	(843)	94,420	4.9	24/05/2022
CVPB2108         1,090         22.5%         61,620         40         35,900         233         (857)         35,810         2.8         07/03/2022           CVPB2110         1,330         27.9%         8,330         70         35,900         17         (1,313)         40,830         2.2         06/04/2022           CVPB2111         2,010         16.2%         18,290         84         35,900         618         (1,392)         34,000         4.0         20/04/2022           CVPB2201         1,400         18.6%         54,400         237         35,900         622         (778)         37,000         5.0         20/09/2022           CVRE2105         1,390         6.1%         48,210         98         33,900         845         (545)         30,000         5.0         04/05/2022           CVRE2109         1,450         9.8%         135,490         40         33,900         1,242         (208)         29,000         4.0         07/03/2022           CVRE2110         890         18.7%         154,200         91         33,900         522         (368)         30,000         8.0         27/04/2022           CVRE2112         1,690         37.4%         93,720	CVNM2201	910	13.8%	3,330	238	79,700	137	(773)	88,510	15.7	21/09/2022
CVPB2110         1,330         27.9%         8,330         70         35,900         17         (1,313)         40,830         2.2         06/04/2022           CVPB2111         2,010         16.2%         18,290         84         35,900         618         (1,392)         34,000         4.0         20/04/2022           CVPB2201         1,400         18.6%         54,400         237         35,900         622         (778)         37,000         5.0         20/09/2022           CVRE2105         1,390         6.1%         48,210         98         33,900         845         (545)         30,000         5.0         04/05/2022           CVRE2109         1,450         9.8%         135,490         40         33,900         1,242         (208)         29,000         4.0         07/03/2022           CVRE2110         890         18.7%         154,200         91         33,900         522         (368)         30,000         8.0         27/04/2022           CVRE2112         1,690         37.4%         93,720         34         33,900         992         (698)         32,000         2.0         01/03/2022           CVRE2113         1,120         17.9%         99,650	CVPB2107	1,260	26.0%	11,190	47	35,900	2	(1,258)	41,080	0.6	14/03/2022
CVPB2111         2,010         16.2%         18,290         84         35,900         618         (1,392)         34,000         4.0         20/04/2022           CVPB2201         1,400         18.6%         54,400         237         35,900         622         (778)         37,000         5.0         20/09/2022           CVRE2105         1,390         6.1%         48,210         98         33,900         845         (545)         30,000         5.0         04/05/2022           CVRE2109         1,450         9.8%         135,490         40         33,900         1,242         (208)         29,000         4.0         07/03/2022           CVRE2110         890         18.7%         154,200         91         33,900         522         (368)         30,000         8.0         27/04/2022           CVRE2112         1,690         37.4%         93,720         34         33,900         992         (698)         32,000         2.0         01/03/2022           CVRE2113         1,120         17.9%         99,650         98         33,900         242         (878)         35,000         4.0         04/05/2022           CVRE2114         4,000         6.1%         530	CVPB2108	1,090	22.5%	61,620	40	35,900	233	(857)	35,810	2.8	07/03/2022
CVPB2201       1,400       18.6%       54,400       237       35,900       622       (778)       37,000       5.0       20/09/2022         CVRE2105       1,390       6.1%       48,210       98       33,900       845       (545)       30,000       5.0       04/05/2022         CVRE2109       1,450       9.8%       135,490       40       33,900       1,242       (208)       29,000       4.0       07/03/2022         CVRE2110       890       18.7%       154,200       91       33,900       522       (368)       30,000       8.0       27/04/2022         CVRE2112       1,690       37.4%       93,720       34       33,900       992       (698)       32,000       2.0       01/03/2022         CVRE2113       1,120       17.9%       99,650       98       33,900       242       (878)       35,000       4.0       04/05/2022         CVRE2114       4,000       6.1%       530       118       33,900       1,695       (2,305)       34,000       1.0       24/05/2022	CVPB2110	1,330	27.9%	8,330	70	35,900	17	(1,313)	40,830	2.2	06/04/2022
CVRE2105       1,390       6.1%       48,210       98       33,900       845       (545)       30,000       5.0       04/05/2022         CVRE2109       1,450       9.8%       135,490       40       33,900       1,242       (208)       29,000       4.0       07/03/2022         CVRE2110       890       18.7%       154,200       91       33,900       522       (368)       30,000       8.0       27/04/2022         CVRE2112       1,690       37.4%       93,720       34       33,900       992       (698)       32,000       2.0       01/03/2022         CVRE2113       1,120       17.9%       99,650       98       33,900       242       (878)       35,000       4.0       04/05/2022         CVRE2114       4,000       6.1%       530       118       33,900       1,695       (2,305)       34,000       1.0       24/05/2022	CVPB2111	2,010	16.2%	18,290	84	35,900	618	(1,392)	34,000	4.0	20/04/2022
CVRE2109       1,450       9.8%       135,490       40       33,900       1,242       (208)       29,000       4.0       07/03/2022         CVRE2110       890       18.7%       154,200       91       33,900       522       (368)       30,000       8.0       27/04/2022         CVRE2112       1,690       37.4%       93,720       34       33,900       992       (698)       32,000       2.0       01/03/2022         CVRE2113       1,120       17.9%       99,650       98       33,900       242       (878)       35,000       4.0       04/05/2022         CVRE2114       4,000       6.1%       530       118       33,900       1,695       (2,305)       34,000       1.0       24/05/2022	CVPB2201	1,400	18.6%	54,400	237	35,900	622	(778)	37,000	5.0	20/09/2022
CVRE2110       890       18.7%       154,200       91       33,900       522       (368)       30,000       8.0       27/04/2022         CVRE2112       1,690       37.4%       93,720       34       33,900       992       (698)       32,000       2.0       01/03/2022         CVRE2113       1,120       17.9%       99,650       98       33,900       242       (878)       35,000       4.0       04/05/2022         CVRE2114       4,000       6.1%       530       118       33,900       1,695       (2,305)       34,000       1.0       24/05/2022	CVRE2105	1,390	6.1%	48,210	98	33,900	845	(545)	30,000	5.0	04/05/2022
CVRE2110       890       18.7%       154,200       91       33,900       522       (368)       30,000       8.0       27/04/2022         CVRE2112       1,690       37.4%       93,720       34       33,900       992       (698)       32,000       2.0       01/03/2022         CVRE2113       1,120       17.9%       99,650       98       33,900       242       (878)       35,000       4.0       04/05/2022         CVRE2114       4,000       6.1%       530       118       33,900       1,695       (2,305)       34,000       1.0       24/05/2022	CVRE2109	1,450	9.8%	135,490	40	33,900	1,242	(208)	29,000	4.0	07/03/2022
CVRE2113     1,120     17.9%     99,650     98     33,900     242     (878)     35,000     4.0     04/05/2022       CVRE2114     4,000     6.1%     530     118     33,900     1,695     (2,305)     34,000     1.0     24/05/2022	CVRE2110	890	18.7%	154,200	91	33,900	522		30,000	8.0	27/04/2022
CVRE2114 4,000 6.1% 530 118 33,900 1,695 (2,305) 34,000 1.0 24/05/2022	CVRE2112	1,690	37.4%	93,720	34	33,900	992	(698)	32,000	2.0	01/03/2022
CVRE2114 4,000 6.1% 530 118 33,900 1,695 (2,305) 34,000 1.0 24/05/2022	CVRE2113	1,120	17.9%	99,650	98	33,900	242	(878)	35,000	4.0	04/05/2022
	CVRE2114		6.1%		118		1,695			1.0	24/05/2022
, , , , , , , , , , , , , , , , , , , ,	CVRE2201	1,500	8.7%	23,010	237	33,900	864	(636)	34,000	4.0	20/09/2022

(\*) All warrants are bought and operated in Euro model and payment method is in cash (\*\*) PHS evaluates in Black-Scholes model

# **LIST OF CODES ANALYZED**

Ticker		Exchange	Market price	Reasonable price *	Report date	EAT 2022F (bil VND)	EPS 2022F	BV 2022F	PE forward	PB forward
PLX	(New)	HOSE	57,000	62,800	19/01/2022	4,177	3,287	21,137	13.1	3.0
DGW	(New)	HOSE	101,600	140,600	17/01/2022	705	7,979	25,228	17.6	5.6
PET	(New)	HOSE	35,550	45,400	17/01/2022	303	3,253	19,339	14.0	2.3
FRT	(New)	HOSE	80,600	105,700	17/01/2022	526	6,656	21,743	15.8	4.8
PNJ	(New)	HOSE	101,000	128,600	17/01/2022	1,663	7,312	30,005	18.3	4.5
MWG		HOSE	131,900	165,800	17/01/2022	7,475	10,483	38,936	16.6	4.5
VNM		HOSE	79,700	110,000	17/01/2022	11,426	5,419	18,148	21.0	6.3
MSN		HOSE	147,000	193,300	17/01/2022	7,375	6,164	21,936	31.4	8.8
KDC		HOSE	53,800	74,000	17/01/2022	848	3,295	33,460	27.9	2.8
TCM		HOSE	63,000	80,800	17/01/2022	284	4,581	30,580	17.6	2.6
STK		HOSE	51,000	61,500	17/01/2022	302	3,581	17,988	17.2	3.4
TNG		HNX	28,000	37,700	17/01/2022	276	3,728	20,697	10.1	1.8
MSH		HOSE	74,900	94,100	17/01/2022	469	9,387	37,200	10.0	2.5
MPC		UPCOM	38,757	54,300	17/01/2022	997	4,983	30,783	10.9	1.8
FMC		HOSE	50,500	71,900	17/01/2022	319	5,427	25,723	13.3	2.8
VHC		HOSE	64,400	68,200	17/01/2022	1,195	6,518	35,121	10.5	1.9
ANV		HOSE	27,500	40,400	17/01/2022	308	2,411	19,703	16.8	2.1
DHG		HOSE	98,500	135,500	17/01/2022	912	6,973	31,748	19.4	4.3
IMP FPT		HOSE	76,700 86,000	86,600	17/01/2022	280	4,196	29,614	20.6	2.9
CTR		HOSE HOSE	,	166,900	17/01/2022 17/01/2022	6,053 394	4,060	23,049	35.8 27.2	7.2 6.9
POW		HOSE	83,362 16,300	115,600	17/01/2022	2,913	4,233	16,851	14.0	1.0
NT2		HOSE	22,400	15,400	17/01/2022	692	1,100	14,690	11.4	1.0
GEG		HOSE	23,000	27,500	17/01/2022	528	2,404	15,510	16.2	1.7
REE		HOSE	64,900	23,800 86,000	17/01/2022	2,345	1,465 6,515	14,386 49,673	13.2	1.7
GAS		HOSE	112,200	123,500	17/01/2022	13,797	7,209	31,572	17.1	3.8
CTD		HOSE	108,700	108,300	17/01/2022	673	9,000	115,725	12.0	0.9
HPG		HOSE	43,450	59,100	17/01/2022	25,082	5,593	24,422	10.6	2.4
GMD		HOSE	42,000	54,800	17/01/2022	819	2,718	23,353	20.2	2.4
LHG		HOSE	49,500	90,000	17/01/2022	599	11,967	37,191	7.5	2.4
KBC		HOSE	54,600	60,400	17/01/2022	2,456	3,966	31,212	15.2	1.9
SZC		HOSE	78,000	59,500	17/01/2022	300	3,000	15,961	19.8	3.7
VHM		HOSE	81,200	116,600	17/01/2022	38,252	11,463	28,646	10.2	4.1
NLG		HOSE	51,000	64,800	17/01/2022	1,550	4,493	29,015	14.4	2.2
KDH		HOSE	50,400	55,700	17/01/2022	1,368	2,127	15,435	26.2	3.6
VRE		HOSE	33,900	39,900	17/01/2022	3,120	1,606	14,215	24.9	2.8
VCB		HOSE	94,500	116,700	17/01/2022	23,752	6,404	38,877	18.2	3.0
ACB		HOSE	35,450	42,280	17/01/2022	11,201	4,145	23,323	10.2	1.8
TCB		HOSE	52,400	66,500	17/01/2022	22,687	6,482	32,590	10.1	2.0
MBB		HOSE	33,300	36,077	17/01/2022	14,301	3,797	19,740	9.5	1.8
BVH		HOSE	53,000	85,020	17/01/2022	3,268	4,403	31,843	19.3	2.7
PVI		HNX	47,100	59,600	17/01/2022	1,032	4,404	35,108	13.6	1.7
QNS		UPCOM	47,387	53,700	06/01/2022	1,143	3,202	22,609	18.1	2.6
DBC		HOSE	73,300	78,000	06/01/2022	1,743	14,506	63,834	7.7	1.5
BID		HOSE	48,100	54,400	02/12/2021	12,526	3,109	28,632	17.5	1.9
CTG		HOSE	37,650	41,928	02/12/2021	18,186	3,812	24,664	11.0	1.7
VPB		HOSE	35,900	41,525	02/12/2021	13,910	3,076	17,302	13.5	2.4
HDB		HOSE	30,700	36,430	02/12/2021	6,558	3,537	19,174	10.3	1.9
TPB		HOSE	39,200	48,300	02/12/2021	5,078	4,313	23,000	11.2	2.1
OCB		HOSE	28,000	39,500	02/12/2021	4,615	3,185	20,789	12.4	1.9
VIB		HOSE	47,100	53,900	02/12/2021	6,727	4,312	22,458	12.5	2.4
LPB		HOSE	24,600	26,200	02/12/2021	3,163	2,015	15,412	13.0	1.7
MSB		HOSE	27,500	34,300	02/12/2021	4,867	3,176	19,056	10.8	1.8
SBT		HOSE	22,000	34,400	01/12/2021	880	1,352	14,463	25.5	2.4

Ticker	Exchange	Market price	Reasonable price *	Report date	EAT 2022F (bil VND)	EPS 2022F	BV 2022F	PE forward	PB forward
HII	HOSE	16,100	30,500	27/10/2021	232	6,060	17,409	6.4	2.2
LTG	UPCOM	31,318	52,800	18/10/2021	938	11,596	48,661	5.9	1.4

Source: PHFM



#### **Analyst Certification**

The report is made by Pham Quang Chuong, analyst – Phu Hung Fund Management Joint Stock Company. Each research analyst(s), strategist(s) or research associate(s) responsible for the preparation and content of all or any identified portion of this research report hereby certifies that, with respect to each issuer or security or any identified portion of the report with respect to each issuer or security that the research analyst, strategist or research associate covers in this research report, all of the views expressed by that research analyst, strategist or research associate in this research report accurately reflect their personal views about those issuer(s) or securities. Each research analyst(s), strategist(s) or research associate(s) also certify that no part of their compensation was, is, or will be, directly or indirectly, related to the specific recommendation(s) or view(s) expressed by that research analyst, strategist or research associate in this research report.

#### **Ratings Definition**

Buy = higher than domestic market by over 10%
Hold = similar to domestic market at the rate of +10% ~ -10%
Sell = lower than domestic market by below 10%
No rating = the code is not rated in Phu Hung or not yet listed
The performance is determined by total recollection in 12 months (including dividend).

#### **Analyst Certification**

This information has been compiled from sources we believe to be reliable, but we do not hold ourselves responsible for its completeness or accuracy. It is not an offer to sell or solicitation of an offer to buy any securities. Phu Hung Securities and its affiliates and their officers and employees may or may not have a position in or with respect to the securities mentioned herein. Phu Hung Securities (or one of its affiliates) may from time to time perform investment banking or other services or solicit investment banking or other business for any company mentioned in this report. All opinions and estimates included in this report constitute our judgment as of this date and are subject to change without notice.

© Phu Hung Fund Management Joint Stock Company 21st Floor, Phu My Hung Building, 08 Hoang Van Thai St, Tan Phu Ward. District 7, HCM. Phone: (84-28) 5413 7991

Web: www.phfm.vn